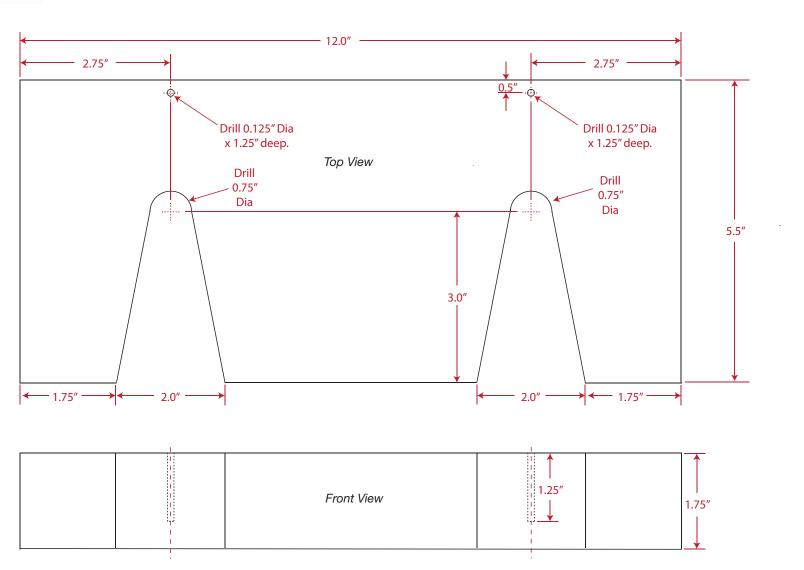
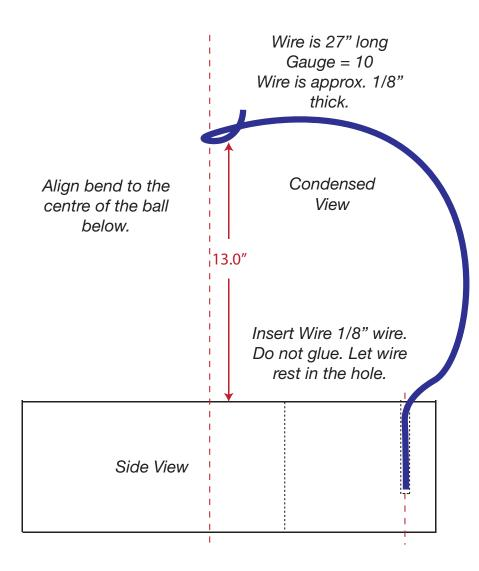


Crochet design and diagram by Michael Sellick.





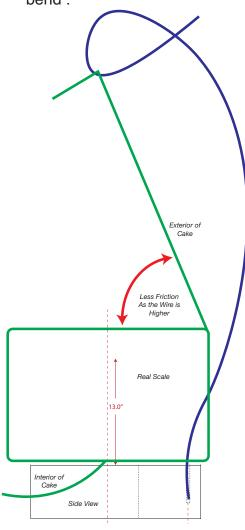
Crochet design and diagram by Michael Sellick.



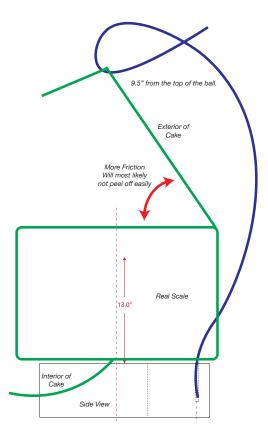


Crochet design and diagram by Michael Sellick.

Showing wire at the 13" at the bend .



Closer the wire to the top of the cake will cause more friction and snag issues. Showing wire at 9.5" at the bend.

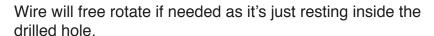




Crochet design and diagram by Michael Sellick.







Cakes will just rest on the platform.

Middle of cake comes out of the bottom and exterior of the ball feeds up to the wire before going to your hands.

